


Silicon Carbide Schottky Diode

V_{RRM}	650V
I _{F (135°C)}	52A ⁽²⁾
Q_{c}	124nC ⁽²⁾



Features

- Positive temperature coefficient
- Temperature-independent switching
- Maximum working temperature at 175 °C
- Unipolar devices and zero reverse recovery current
- Zero forward recovery current
- Essentially no switching losses
- Reduction of heat sink requirements
- AEC-Q101 qualified
- High-frequency operation
- Reduction of EMI

Typical Applications

Typical applications are in power factor correction(PFC), solar inverter, uninterruptible power supply, motor drives, photovoltaic inverter, electric car and charger.

Mechanical Data

• Package: TO-247AB

Molding compound meets UL 94 V-0 flammability rating, RoHS-compliant, halogen-free

• Terminals: Tin plated leads

• Polarity: As marked

■Maximum Ratings (T_C=25°C Unless otherwise specified)

PARAMTETER	SYMBOL	UNIT	VALUE
Device marking code			D106540NCTQG2
Reverse voltage (repetitive peak) @ T _j =25°C	V_{RRM}	V	650
Reverse voltage (Surge Peak) @ T _j =25°C	V_{RSM}	V	650
Reverse voltage (DC) @ T _j =25°C	V_{DC}	V	650
Continuous forward current @ T _c =25°C			56/112
Continuous forward current @ T _c =135°C	I _F	А	26/52
Continuous forward current @ T _c =148°C			20/40
Non-repetitive peak forward surge current @ T₀=25°C, tp=10ms, Half Sine Wave	I _{FSM}	А	160 ⁽¹⁾
Power Dissipation@ T _c =25°C	P _{TOT} W		187/365
Power Dissipation@ T _c =110°C	P _{TOT}	VV	81/158
i²t Value@ Tc=25°C ,tp=10ms	∫ i²dt	A ² S	128 ⁽¹⁾
Operating junction and Storage temperature range	$T_{j}\;,T_{stg}$	°C	-55 to +175

⁽¹⁾ Per Leg, (2) Per Device

YJD106540NCTQG2Q



■Electrical Characteristics (Per Leg)

PARAMTETER	SYMBOL	UNIT	TEST CONDITIONS	Тур.	Max.				
Forward voltage drop	V _F V	V	I _F =20A, T _j =25°C	1.35	1.55				
r orward voltage drop		VF	VF	V	I _F =20A, T _j =175°C	1.75	-		
Reverse leakage current		V _R =650V, T _j =25°C	1	25					
	I _R	μΑ	V _R =650V, T _j =175°C	5	-				
Total capacitive charge	Qc	nC	V_R =400V, T_j =25°C, $QC = \int_0^{VR} C(V) dV$	62	-				
							V _R =0V, f=1MHZ	1157	-
Total capacitance C p	pF	V _R =200V, f=1MHZ	115.6	-					
		V _R =400V, f=1MHZ	107	-					
Capacitance Stored Energy	Ec	μJ	V _R =400V	7.8	-				

■Thermal Characteristics (Ta=25°C Unless otherwise specified)

PARAMETER	SYMBOL	UNIT	Value
Thermal resistance	R _{eJ-C}	°C M	0.8 ⁽¹⁾ 0.41 ⁽²⁾

⁽¹⁾ Per Leg, (2) Per Device

■Typical Characteristics (Per Leg)

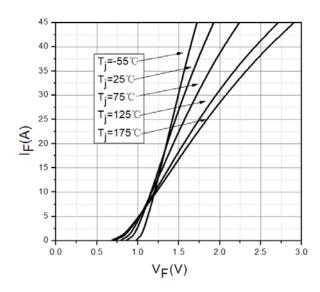


Figure 1. Forward Characteristics

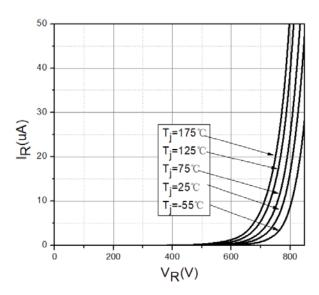


Figure 2. Reverse Characteristic

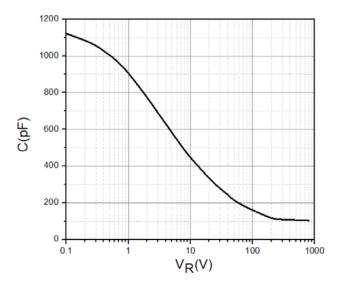


Figure 3. Capacitance vs. Reverse Voltage

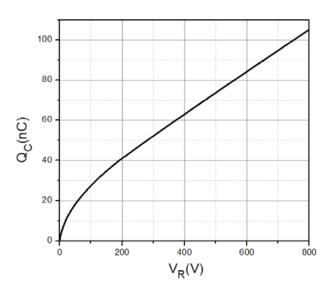


Figure 4. Total Capacitance Charge vs. Reverse Voltage

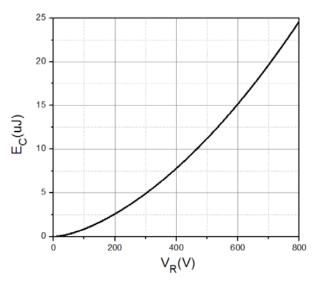


Figure 5. Capacitance Stored Energy

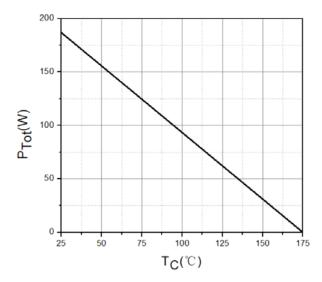


Figure 6. Power Derating

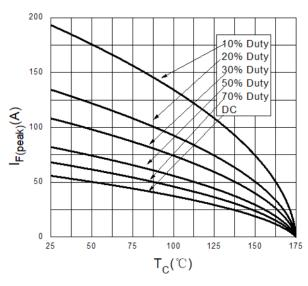


Figure 7. Current Derating







■Typical Characteristics (Device)

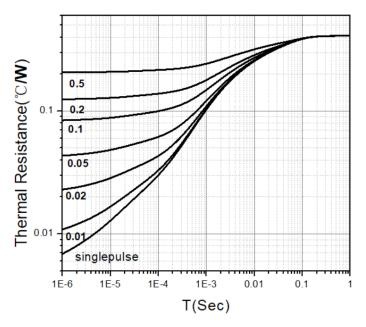
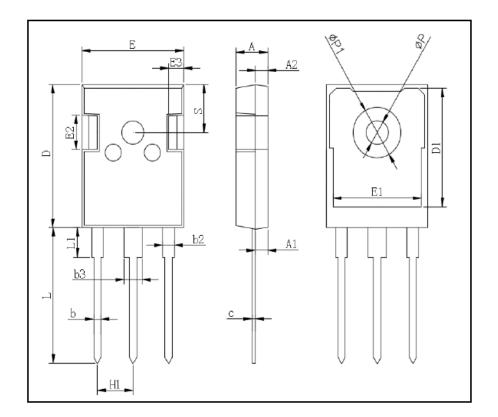


Figure 8. Transient Thermal Impedance





■Outline Dimensions



TO-247AB				
Dim	Min	Max		
Α	4.80	5.20		
A1	2.21	2.61		
A2	1.85	2.15		
b	1.0	1.4		
b2	1.91	2.21		
С	0.5	0.7		
D	20.70	21.30		
D1	16.25	16.85		
E	15.50	16.10		
E1	13.0	13.6		
E2	4.80	5.20		
E3	2.30	2.70		
L	19.62	20.22		
L1	-	4.30		
ΦР	3.40	3.80		
ΦP1	-	7.30		
S	6.15TYP			
H1	5.44TYP			
b3	2.80	3.20		



YJD106540NCTQG2Q



Disclaimer

The information presented in this document is for reference only. Yangzhou Yangjie Electronic Technology Co., Ltd. reserves the right to make changes without notice for the specification of the products displayed herein to improve reliability, function or design or otherwise.

The product listed herein is designed to be used with ordinary electronic equipment or devices, and not designed to be used with equipment or devices which require high level of reliability and the malfunction of with would directly endanger human life (such as medical instruments, transportation equipment, aerospace machinery, nuclear-reactor controllers, fuel controllers and other safety devices), Yangjie or anyone on its behalf, assumes no responsibility or liability for any damages resulting from such improper use of sale.

This publication supersedes & replaces all information previously supplied. For additional information, please visit our website http:// www.21yangjie.com, or consult your nearest Yangjie's sales office for further assistance.