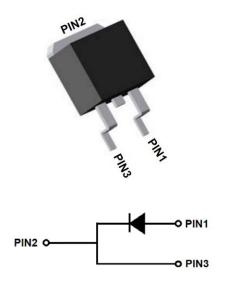


YJD112020BGHQ



Silicon Carbide Schottky Diode

V_{RRM}	1200V
I _{F (135°C)}	23A
Q _C	104nC



Features

- Positive temperature coefficient
- Temperature-independent switching
- Maximum working temperature at 175 °C
- Unipolar devices and zero reverse recovery current
- Zero forward recovery current
- Essentially no switching losses
- Reduction of heat sink requirements
- AEC-Q101 qualified
- High-frequency operation
- Reduction of EMI

Typical Applications

Typical applications are in power factor correction(PFC), solar inverter, uninterruptible power supply, motor drives, photovoltaic inverter, electric car and charger.

Mechanical Data

Package: TO-263
 Molding compound meets UL 94 V-0 flammability rating, RoHS-compliant, halogen-free

• Terminals: Tin plated leads

• Polarity: As marked

■Maximum Ratings (T_C=25°C Unless otherwise specified)

PARAMTETER	SYMBOL	UNIT	VALUE
Device marking code			D112020BGH
Reverse voltage (Repetitive peak) @ T _j =25°C	V_{RRM}	٧	1200
Reverse voltage (Surge peak) @ T _j =25°C	V_{RSM}	V	1200
Reverse voltage (DC) @ T _j =25°C	V_{DC}	V	1200
Continuous forward current @ T _C =25°C			50
Continuous forward current @ T _C =135°C	I _F	А	23
Continuous forward current @ T _C =145°C			20
Non-repetitive peak forward surge current @ T _C =25°C, tp=10ms, Half Sine Wave	I _{FSM}	А	145
Power Dissipation@ T _C =25°C	D	W	197
Power Dissipation@ T _C =110°C	P _{TOT}		85
i²t Value@ T _C =25°C ,tp=10ms	∫ i²dt	A ² S	105
Operating junction and Storage temperature range	T_{j} , T_{stg}	°C	-55 to +175





■Electrical Characteristics

PARAMTETER	SYMBOL	UNIT	TEST CONDITIONS	Тур.	Max.
Forward voltage drop	V _F	V	I _F =20A, T _j =25°C	1.45	1.55
			I _F =20A, T _j =175°C	2	-
Reverse leakage current	I _R	μА	V _R =1200V, T _j =25°C	1	20
			V _R =1200V, T _j =175°C	8	-
Total capacitive charge	Q _C	nC	V_R =800V, T_j =25°C , Q_C = $\int_0^{VR} C(V) dV$	104	-
Total capacitance	С	pF	V _R =0V, f=1MHZ	1509	-
			V _R =400V, f=1MHZ	98	-
			V _R =800V, f=1MHZ	70	-
Capacitance Stored Energy	Ec	μJ	V _R =800V	27	-

■Thermal Characteristics $(T_a=25$ $^{\circ}$ C Unless otherwise specified)

PARAMETER	SYMBOL	UNIT	VALUE
Thermal resistance	R _{eJ-C}	°C W	0.76

■Typical Characteristics

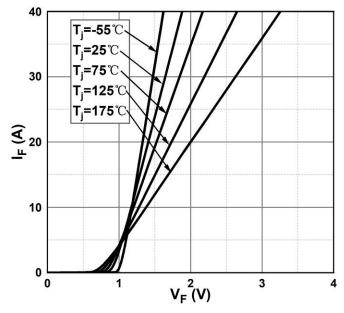


Figure 1. Forward Characteristics

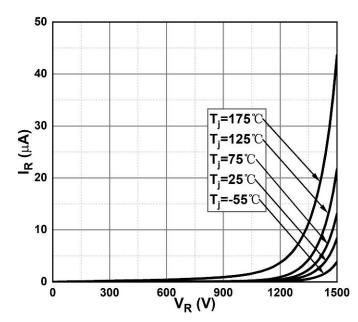
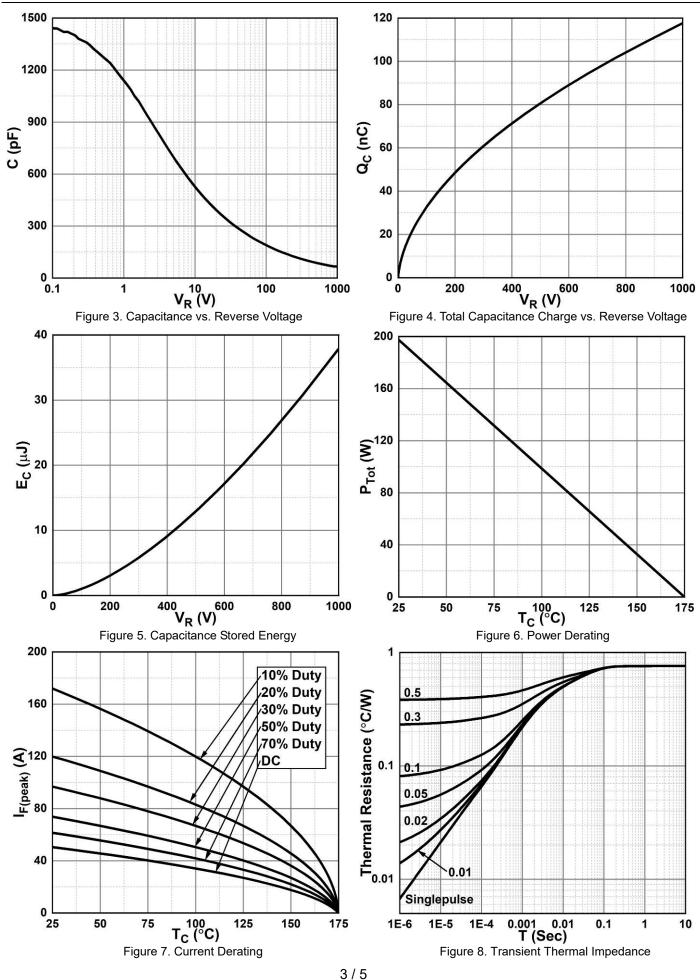


Figure 2. Reverse Characteristics

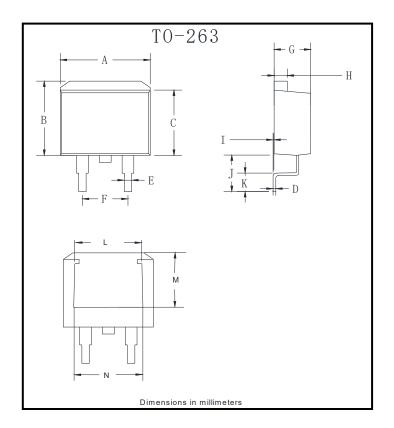








■Outline Dimensions



TO-263				
Dim	Min	Max		
Α	9.5	11.5		
В	9.7	10.5		
С	8.4	9.0		
D	0.28	0.64		
Е	0.68	0.94		
F	4.55	5.6		
G	4.04	5.10		
Н	1.14	1.4		
I	0	0.2		
J	4.9	6.05		
K	1.79	2.79		
L	7.3	7.9		
М	6.2	6.8		
N	7.6	8.2		



YJD112020BGHQ



Disclaimer

The information presented in this document is for reference only. Yangzhou Yangjie Electronic Technology Co., Ltd. reserves the right to make changes without notice for the specification of the products displayed herein to improve reliability, function or design or otherwise.

The product listed herein is designed to be used with ordinary electronic equipment or devices, and not designed to be used with equipment or devices which require high level of reliability and the malfunction of with would directly endanger human life (such as medical instruments, transportation equipment, aerospace machinery, nuclear-reactor controllers, fuel controllers and other safety devices), Yangjie or anyone on its behalf, assumes no responsibility or liability for any damages resulting from such improper use of sale.

This publication supersedes & replaces all information previously supplied. For additional information, please visit our website http://www.21yangjie.com, or consult your nearest Yangjie's sales office for further assistance.